# Department of Commerce, Community, and Economic Development

# Division of Corporations, Business & Professional Licensing

### **Business Licensing Annual Report**

Fiscal Year 2022



Juneau, Alaska 99811-0806 E-mail: *License@Alaska.Gov* 

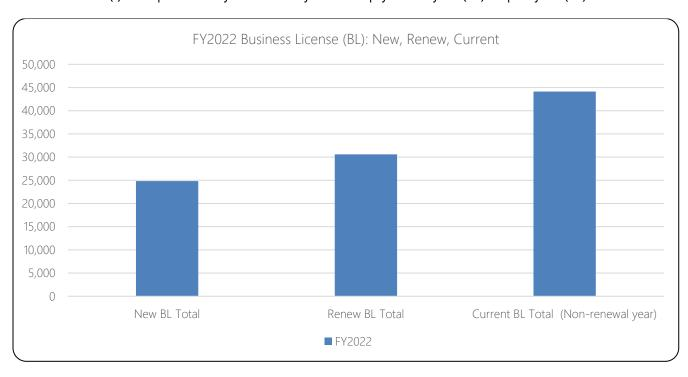
### **Table of Contents**

| <ul> <li>FY2022 BUSINESS LICENSE ANNUAL STATISTICS</li> <li>FY2022 Business License: New, Renewed, Current, and Total (table and chart)</li> <li>FY2013 thru FY2022 Business License: New, Renewed, Current, and Total (table and chart)</li> </ul> | Page 3<br>Page 4 |
|---|------------------|
| FY2022 BUSINESS LICENSES WITH ENDORSEMENTS ANNUAL STATISTICS  • FY2022 Business Licenses with Endorsements (table)  • FY2013 thru FY2022 Business Licenses with Endorsements (table and chart)  | Page 5<br>Page 5 |
| <ul> <li>FY2022 ENDORSEMENT ANNUAL STATISTICS</li> <li>FY2022 Endorsements: New, Renew, Current, and Total (table and chart)</li> <li>FY2013 thru FY2022 Endorsements: New, Renew, and Current (table and chart)</li> </ul>                         | Page 6           |
| <ul> <li>FY2022 PRIMARY LINE OF BUSINESS ANNUAL STATISTICS</li> <li>FY2022 Business License: Primary Line of Business (table and chart)</li> </ul>  | Page 7           |
| FY2017 thru FY2022 Business License: Primary Line of<br>Business (table and chart)  | Page 8           |

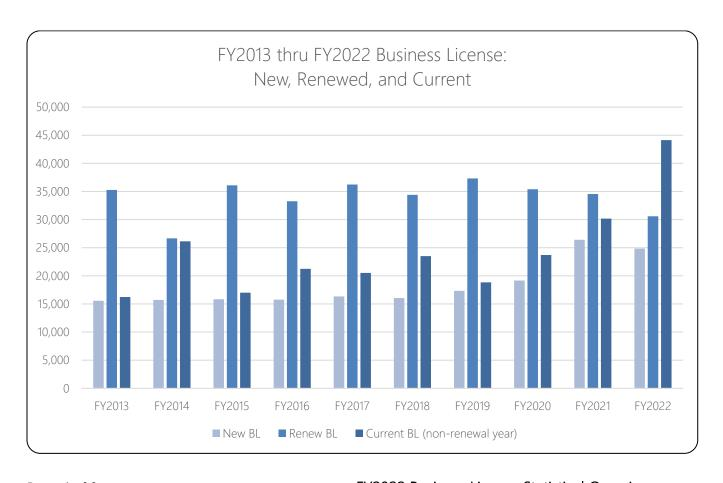
#### FY2022 Business License (BL) Annual Statistics

|  |          | `                  |                    |                                 |                              |  |  |  |  |
|--|----------|--------------------|--------------------|---------------------------------|------------------------------|--|--|--|--|
| FY2022 Business License (BL): New, Renew, Current, and Total |          |                    |                    |                                 |                              |  |  |  |  |
| New BL   | Quantity | New<br>1-year BL   | New<br>2-year BL   | New<br>3-year BL                | New<br>4-year BL             |  |  |  |  |
| In-House   | 364      | 26                 | 323                | 15                              | 0                            |  |  |  |  |
| BL Web   | 24,475   | 1,444              | 23,031             | 0                               | 0                            |  |  |  |  |
| New BL Total   | 24,839   | 1,470              | 23,354             | 15                              | 0                            |  |  |  |  |
| Renew BL   | Quantity | Renew<br>1-year BL | Renew<br>2-year BL | *Renew + Lapsed<br>3-year BL    | *Renew + Lapsed<br>4-year BL |  |  |  |  |
| Card Scan  | 968      | 69                 | 899                | 0                               | 0                            |  |  |  |  |
| In-House   | 892      | 71                 | 505                | 295                             | 21                           |  |  |  |  |
| Web  | 28,727   | 1,942              | 26,785             | 0                               | 0                            |  |  |  |  |
| Renew BL Total   | 30,587   | 2,082              | 28,189             | 295                             | 21                           |  |  |  |  |
| New & Renew BL   |          | 1-year BL          | 2-year BL          | 3-year BL                       | 4-year BL                    |  |  |  |  |
| Card Scan  | 968      | 69                 | 899                | 0                               | 0                            |  |  |  |  |
| In-House   | 1,256    | 97                 | 828                | 310                             | 21                           |  |  |  |  |
| Web  | 53,202   | 3,386              | 49,816             | 0                               | 0                            |  |  |  |  |
| New & Renew BL Total   | 55,426   | 3,552              | 51,543             | 310                             | 21                           |  |  |  |  |
| New, Renew, and Current                                      | Quantity | 1-year BL          | 2-year BL          | *RENEW +<br>LAPSED 3-year<br>BL | *RENEW +<br>LAPSED 4-year E  |  |  |  |  |
| New BL Total   | 24,839   | 1,470              | 23,354             | 15                              | 0                            |  |  |  |  |
| Renew BL Total   | 30,587   | 2,082              | 28,189             | 295                             | 21                           |  |  |  |  |
| Current BL Total<br>(non-renewal year)                       | 44,128   |                    |                    |                                 |                              |  |  |  |  |
| Total  | 99 554   |                    |                    |                                 |                              |  |  |  |  |

<sup>\*</sup>Per 12 AAC 12.040(c) a BL lapsed for two years or less may renew and pay renewal years (1-2) + lapsed years (1-2).



| FY2013 thru FY2022 Busi          | FY2013 thru FY2022 Business License: New, Renewed, Current, and Total |        |        |        |        |        |        |        |        |        |
|----------------------------------|---|--------|--------|--------|--------|--------|--------|--------|--------|--------|
| New BL                           | FY2013  | FY2014 | FY2015 | FY2016 | FY2017 | FY2018 | FY2019 | FY2020 | FY2021 | FY2022 |
| New BL In-House                  | 5,113   | 4,240  | 4,046  | 3,717  | 3,507  | 3,229  | 2,360  | 977    | 425    | 364    |
| New BL Web                       | 10,458  | 11,468 | 11,791 | 12,041 | 12,828 | 12,816 | 14,965 | 18,185 | 25,975 | 24,475 |
| Totals                           | 15,571  | 15,708 | 15,837 | 15,758 | 16,335 | 16,045 | 17,325 | 19,162 | 26,400 | 24,839 |
| Renew BL                         | FY2013  | FY2014 | FY2015 | FY2016 | FY2017 | FY2018 | FY2019 | FY2020 | FY2021 | FY2022 |
| Renew BL Scan-card               | 9,612   | 5,789  | 4,764  | 3,987  | 3,825  | 2,972  | 2,634  | 2,302  | 1,935  | 968    |
| Renew BL In-House                | 3,547   | 3,304  | 3,552  | 2,699  | 2,412  | 2,239  | 2,994  | 1,993  | 1,662  | 892    |
| Renew BL Web                     | 22,110  | 23,356 | 27,781 | 26,579 | 29,995 | 29,187 | 31,683 | 31,100 | 32,878 | 28,727 |
| Totals                           | 35,269  | 26,660 | 36,097 | 33,265 | 36,232 | 34,398 | 37,311 | 35,395 | 34,543 | 30,587 |
| New and Renew BL                 | FY2013  | FY2014 | FY2015 | FY2016 | FY2017 | FY2018 | FY2019 | FY2020 | FY2021 | FY2022 |
| BL Scan card                     | 9,612   | 5,789  | 4,764  | 3,987  | 3,825  | 2,972  | 2,634  | 2,302  | 1,935  | 968    |
| BL In-House Total                | 8,660   | 7,544  | 7,596  | 6,416  | 5,919  | 5,468  | 5,354  | 2,970  | 2,087  | 1,256  |
| BL Web Total                     | 32,568  | 34,824 | 39,572 | 38,620 | 42,823 | 42,003 | 46,648 | 49,285 | 58,853 | 53,202 |
| Totals                           | 50,840  | 42,368 | 51,932 | 49,023 | 52,567 | 50,443 | 54,636 | 54,557 | 60,943 | 55,426 |
| New, Renew, and<br>Current BL    | FY2013  | FY2014 | FY2015 | FY2016 | FY2017 | FY2018 | FY2019 | FY2020 | FY2021 | FY2022 |
| New BL                           | 15,571  | 15,708 | 15,837 | 15,758 | 16,335 | 16,045 | 17,325 | 19,162 | 26,400 | 24,839 |
| Renew BL                         | 35,269  | 26,660 | 36,097 | 33,265 | 36,232 | 34,398 | 37,311 | 35,395 | 34,543 | 30,587 |
| Current BL<br>(non-renewal year) | 16,234  | 26,135 | 17,003 | 21,240 | 20,518 | 23,509 | 18,832 | 23,706 | 30,171 | 44,128 |
| Totals                           | 67,074  | 68,503 | 68,935 | 70,263 | 73,085 | 73,952 | 73,468 | 78,263 | 91,114 | 99,554 |



## FY2022 Business Licenses with Endorsements (END) Annual Statistics

Prior to 1/1/2019 a Business License Endorsement was only required to sell tobacco products.

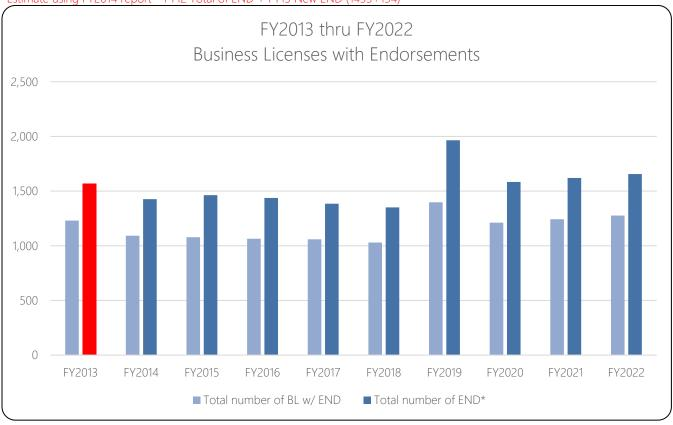
Effective 1/1/2019, due to a change in Alaska Business Licensing Statutes (law) AS 43.70, a Business License Endorsement is required for each location where tobacco products, electronic smoking products, or nicotine products are sold.

\*Per AS 43.70.075 one endorsement is required for each physical location: thus, one business license may have one or more endorsements.

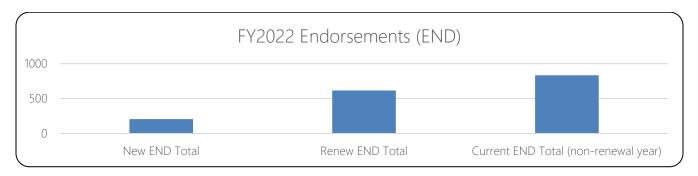
| FY2022 Business Licenses with Endorsements |       |
|--|-------|
| Total number of BL with END                | 1,276 |
| Total number of END*                       | 1,656 |

| FY2012 thru FY2022 Business License (BL) with Endorsements (END) Statistics |        |        |        |        |        |        |        |        |        |        |
|---|--------|--------|--------|--------|--------|--------|--------|--------|--------|--------|
| Endorsements (END)  | FY2013 | FY2014 | FY2015 | FY2016 | FY2017 | FY2018 | FY2019 | FY2020 | FY2021 | FY2022 |
| Total number of BL w/ END   | 1,230  | 1,092  | 1,078  | 1,064  | 1,059  | 1,030  | 1,398  | 1,211  | 1,243  | 1,276  |
| Total number of END*  | 1,567* | 1,426  | 1,463  | 1,437  | 1,385  | 1,351  | 1,965  | 1,584  | 1,620  | 1,656  |

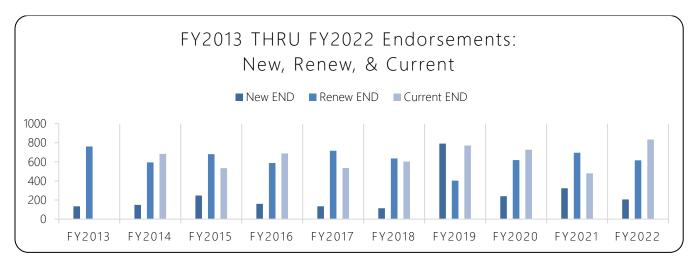




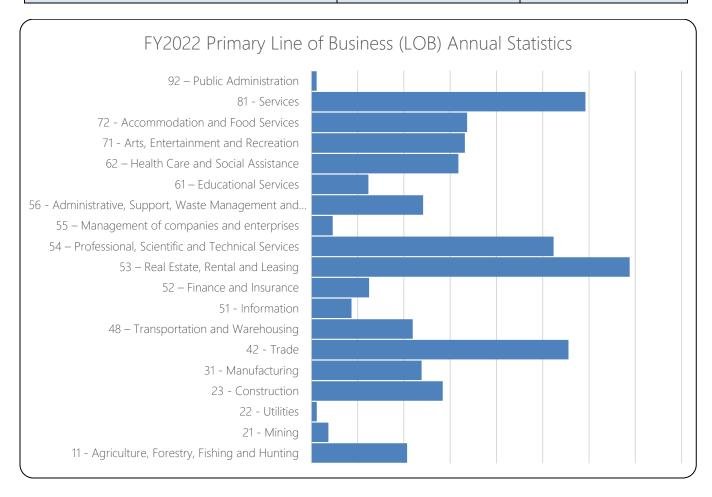
| FY2022 Endorsements: New, Renew, Current, and Total |          |         |
|---|----------|---------|
| New Endorsements                                    | Quantity | Percent |
| New END In-House                                    | 31       | 15.00%  |
| New END Web   | 175      | 85.00%  |
| Total New END                                       | 206      |         |
| Renew Endorsements                                  |          |         |
| Renew END In-House                                  | 99       | 16.10%  |
| Renew END Web                                       | 517      | 83.90%  |
| Total Renew END                                     | 616      |         |
| New, Renew, and Current Endorsements                |          |         |
| New END Total                                       | 206      | 12.40%  |
| Renew END Total                                     | 616      | 37.20%  |
| Current END Total (non-renewal year)                | 834      | 50.40%  |
| Total END   | 1,656    | 100.00% |



| FY2012 thru FY2022 Endorsements (END) New, Renew, and Current Statistics |        |        |        |        |        |        |        |        |        |        |
|--|--------|--------|--------|--------|--------|--------|--------|--------|--------|--------|
| Endorsements (END)   | FY2013 | FY2014 | FY2015 | FY2016 | FY2017 | FY2018 | FY2019 | FY2020 | FY2021 | FY2022 |
| New END  | 134    | 149    | 247    | 160    | 134    | 114    | 791    | 240    | 323    | 206    |
| Renew END  | 761    | 594    | 680    | 587    | 716    | 635    | 403    | 618    | 695    | 616    |
| Current END (non-<br>renewal year)                                       | 1230   | 683    | 534    | 688    | 535    | 602    | 771    | 726    | 479    | 834    |



| FY2022 Business License - Line of Business (primary)                    | Quantity | Percent |
|---|----------|---------|
| 11 - Agriculture, Forestry, Fishing and Hunting                         | 4,142    | 4.2%    |
| 21 - Mining   | 739      | 0.7%    |
| 22 - Utilities  | 238      | 0.2%    |
| 23 - Construction   | 5,679    | 5.7%    |
| 31 - Manufacturing  | 4,768    | 4.8%    |
| 42 - Trade  | 11,112   | 11.2%   |
| 48 – Transportation and Warehousing                                     | 4,381    | 4.4%    |
| 51 - Information  | 1,739    | 1.7%    |
| 52 – Finance and Insurance  | 2,500    | 2.5%    |
| 53 – Real Estate, Rental and Leasing                                    | 13,758   | 13.8%   |
| 54 – Professional, Scientific and Technical Services                    | 10,470   | 10.5%   |
| 55 – Management of companies and enterprises                            | 925      | 0.9%    |
| 56 - Administrative, Support, Waste Management and Remediation Services | 4,831    | 4.9%    |
| 61 – Educational Services   | 2,469    | 2.5%    |
| 62 – Health Care and Social Assistance                                  | 6,357    | 6.4%    |
| 71 - Arts, Entertainment and Recreation                                 | 6,637    | 6.7%    |
| 72 - Accommodation and Food Services                                    | 6,734    | 6.8%    |
| 81 - Services   | 11,844   | 11.9%   |
| 92 – Public Administration  | 231      | 0.2%    |
| Total   | 99,554   | 100.0%  |



| FY2017 thru FY2022 Business License – Line of Business   | FY2017 | FY2018 | FY2019 | FY2020 | FY2021 | FY2022 |
|--|--------|--------|--------|--------|--------|--------|
| 11 – Agriculture, Forestry, Fishing and Hunting          | 2,520  | 2,682  | 2,695  | 3,220  | 3,803  | 4,142  |
| 21 - Mining  | 657    | 663    | 612    | 681    | 701    | 739    |
| 22 - Utilities   | 181    | 175    | 179    | 200    | 205    | 238    |
| 23 - Construction  | 5,990  | 5,841  | 5,690  | 5,971  | 5,927  | 5,679  |
| 31 - Manufacturing                                       | 3,106  | 3,193  | 3,199  | 3,728  | 4,267  | 4,768  |
| 42 - Trade   | 8,440  | 8,171  | 8,060  | 8,685  | 10,139 | 11,112 |
| 48 – Transportation and Warehousing                      | 3,474  | 3,545  | 3,652  | 3,716  | 3,995  | 4,381  |
| 51 - Information   | 1,234  | 1,182  | 1,173  | 1,387  | 1,582  | 1,739  |
| 52 – Finance and Insurance                               | 1,447  | 1,663  | 1,699  | 1,882  | 2,241  | 2,500  |
| 53 – Real Estate, Rental and Leasing                     | 9,431  | 10,144 | 10,430 | 11,079 | 12,357 | 13,758 |
| 54 – Professional, Scientific and Technical Services     | 8,561  | 8,534  | 8,164  | 8,841  | 9,825  | 10,470 |
| 55 – Management of companies and enterprises             | 572    | 622    | 649    | 689    | 804    | 925    |
| 56 - Admin, Support, Waste Mgmt., & Remediation Services | 3,605  | 3,617  | 3,559  | 3,679  | 4,450  | 4,831  |
| 61 – Educational Services                                | 1,945  | 1,948  | 2,094  | 2,063  | 2,269  | 2,469  |
| 62 – Health Care and Social Assistance                   | 5,255  | 5,259  | 5,243  | 5,493  | 6,062  | 6,357  |
| 71 - Arts, Entertainment and Recreation                  | 4,191  | 4,212  | 4,066  | 4,227  | 5,790  | 6,637  |
| 72 - Accommodation and Food Services                     | 4,769  | 4,875  | 4,813  | 4,850  | 5,849  | 6,734  |
| 81 - Services  | 7,539  | 7,467  | 7,316  | 7,721  | 10,633 | 11,844 |
| 92 – Public Administration                               | 168    | 159    | 175    | 151    | 215    | 231    |
| Totals   | 73,085 | 73,952 | 73,468 | 78,263 | 91,114 | 99,554 |

