Department of Commerce, Community, and Economic Development

Division of Corporations, Business & Professional Licensing

Corporations Statistics

Fiscal Year 2022



Department of Commerce, Community, and Economic Development Division of Corporations, Business & Professional Licensing P.O. Box 110806 Juneau, Alaska 99811-0806 E-mail: License@Alaska.Gov

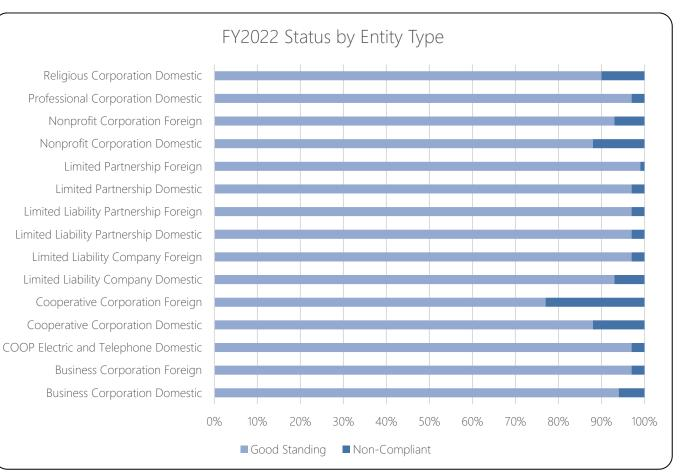
Table of Contents

ENTITY TYPE AND STATUS:	
FY2022 Entity Type & Status: Good Standing or Non-Compliant (table)	Page 3
Comparison FY2022 Entity Type & Status by % (chart)	Page 3
ENTITY STATUS:	
FY2018 thru FY2022 Good Standing & Non-Compliant (table)	Page 4
Comparison FY2018 thru FY2022: Good Standing & Non-Compliant (chart)	Page 4
MASS MAILINGS:	-
FY2018 thru FY2022 Mass Mailings: Courtesy & Statutory (table)	Page 4
Comparison FY2018 thru FY2022: Courtesy & Statutory Mailings (chart)	Page 4
NEW ENTITIES:	
FY2022 New Entities processed In-House or Web (table)	Page 5
FY2018 thru FY2022: New entities processed In-House or Web (table)	Page 5
Comparison FY2018 thru FY2022: New Entities (chart)	Page 5
DISSOLUTIONS:	-
FY2018 thru FY2022 Voluntary Dissolution: Withdrawal/Dissolve/Cancel (table)	Page 6
 FY2018 thru FY2022 Administrative Dissolutions: Involuntary/Revoked (table) 	Page 6
FY2018 thru FY2022: Voluntary & Administrative Dissolutions (table)	Page 6
Comparison FY2018 thru FY2022: Voluntary & Administrative Dissolutions (chart)	Page 7
DOMESTIC:	
FY2018 thru FY2022: Administrative Dissolutions (table)	Page 7
FY2018 thru FY2022: Reinstatements (table)	Page 7
FY2018 thru FY2022: Administrative Dissolutions & Reinstatements (table)	Page 7
Comparison FY2018 thru FY2022: Administrative Dissolutions & Reinstatements (chart)	Page 8
ALL FILING TYPES:	
FY2018 thru FY2022: Processed In-House (table)	Page 8
FY2018 thru FY2022: Filings Processed Via Web (table)	Page 8
FY2018 thru FY2022: Filings Processed In-House & Web (table)	Page 9
Comparison FY2018 thru FY2022: Filings Processed In-House & via Web (chart)	Page 9
FOUR FILINGS	
FY2018 thru FY2022: four filings which customer may choose to submit either	Page 9
In-House or via Web (table)	, age 5
 Comparison FY2018 thru FY2022: four filings which customer may choose to submit 	Page 10
either In-House or via Web (chart)	
Business Name Types: Reservations and Registrations	
FY2022 NEW Business Name Types (table)	Page 10
 ACTIVE at the end of FY2022: Business Name Types (table) 	Page 10

FY2022 ENTITY TYPE AND STATUS: Good Standing or Non-Compliant as of 6/30/2022.

The public, banks, busine	esses, and other agencies use	e the entity's status when condu	cting business with the entity.

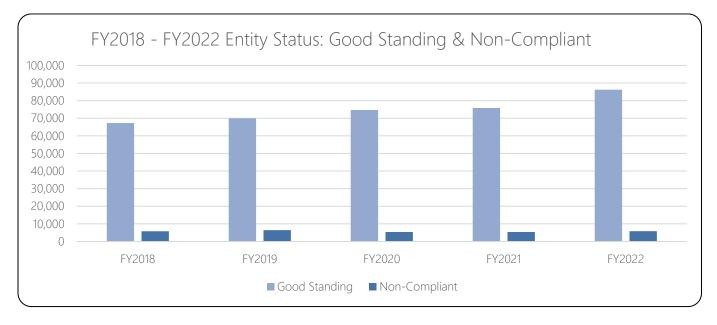
Entity Type	Good Standing	%	Non-Compliant	%	TOTAL
Business Corporation Domestic	9,678	94%	579	6%	10,257
Business Corporation Foreign	10,149	97%	317	3%	10,466
COOP Electric and Telephone Domestic	38	97%	1	3%	39
Cooperative Corporation Domestic	50	88%	7	12%	57
Cooperative Corporation Foreign	10	77%	3	23%	13
Limited Liability Company Domestic	46,402	93%	3,556	7%	49,958
Limited Liability Company Foreign	7,980	97%	255	3%	8,235
Limited Liability Partnership Domestic	84	97%	3	3%	87
Limited Liability Partnership Foreign	99	97%	3	3%	102
Limited Partnership Domestic	3,130	97%	99	3%	3,229
Limited Partnership Foreign	330	99%	4	1%	334
Nonprofit Corporation Domestic	6,804	88%	935	12%	7,739
Nonprofit Corporation Foreign	764	93%	59	7%	823
Professional Corporation Domestic	655	97%	17	3%	672
Religious Corporation Domestic	60	90%	7	10%	67
Grand Total	86,233	94%	5,845	6%	92,078



FY2022 Corporations Statistical Overview

FY2018 thru FY2022 ENTITY STATUS: Good Standing and Non-Compliant as of 6/30/2022.

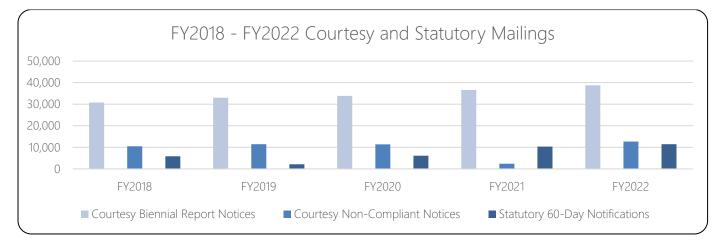
Entity Status	FY2018		FY2019		FY2020		FY2021		FY2022	
Entity Status	Qty.	%								
Good Standing	67,250	92%	69,939	92%	74,660	93%	75,801	93%	86,233	94%
Non-Compliant	5803	8%	6409	8%	5357	7%	5,386	7%	5,845	6%
Totals	73,053	100%	76,348	100%	80,017	100%	81,187	100%	92,078	100%



MASS MAILINGS FY2018 thru FY2022: Courtesy and Statutory Mailings

In May 2012 the Corporations Section reinstituted mailing courtesy Biennial Report and Non-Compliant notices as part of the Division's efforts to proactively help entities on record obtain and maintain Good Standing with this Division. When an entity fails to respond to the courtesy notices then the Division sends the statutory 60-Day notices. If an entity fails to respond to the 60-Day notice, then the entity may be administratively dissolved.

Mass Mailing Types	FY2018	FY2019	FY2020	FY2021	FY2022
Courtesy Biennial Report Notices	30,754	32,979	33,856	36,587	38,743
Courtesy Non-Compliant Notices	10,463	11,428	11,359	2,411	12,655
Statutory 60-Day Notifications	5,858	2,118	6093	10,335	11,431
Totals	47,075	46,525	51,308	49,333	62,829



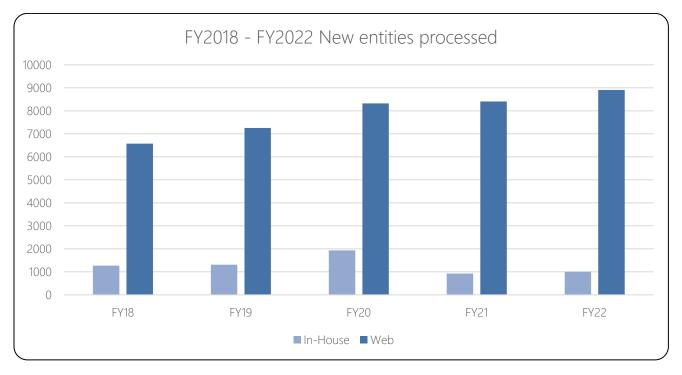
FY2022 Corporations Statistical Overview

FY2022 NEW ENTITIES: Processed In-House or Web

Entity Type: new domestic created or new foreign registered	In-House	Web
Business Corporation Domestic	17	358
Business Corporation Foreign	146	702
COOP Electric and Telephone	0	0
Cooperative Corporation Domestic	2	0
Cooperative Corporation Foreign	0	0
Limited Liability Company Domestic	297	6,756
Limited Liability Company Foreign	201	789
Limited Liability Partnership Domestic	7	1
Limited Liability Partnership Foreign	6	0
Limited Partnership Domestic	161	0
Limited Partnership Foreign	17	0
Nonprofit Corporation Domestic	126	244
Nonprofit Corporation Foreign	4	57
Professional Corporation Domestic	16	0
Religious Corporation Domestic	2	0
Sub Totals	1,002	8,907
Total		9,909

FY2018 thru FY2022: New entities processed In-House or Web.

Dressed	FY2018		FY2019		FY2020		FY20	21	FY2022	
Processed	Qty.	%	Qty.	%	% Qty. % Qty. %		%	Qty.	%	
In-House	1,269	16%	1,311	15%	1,933	19%	923	10%	1,002	10%
Web	6,574	84%	7,255	85%	8,234	81%	8,406	90%	8,907	90%
Totals	7,843	100%	8,566	100%	10,167	100%	9,329	100%	9,909	100%



Page 5 of 10

FY2022 Corporations Statistical Overview

FY2018 thru FY2022 VOLUNTARY DISSOLUTIONS

Eastity True as			VOLUNTARY: \	Withdrawal/Ca	ncel/Dissolve	
Entity Types		FY2018	FY2019	FY2020	FY2021	FY2022
Business Corporation Domestic		154	181	194	139	160
Business Corporation Foreign		262	248	255	258	227
COOP Electric and Telephone		1	0	0	0	0
Cooperative Corporation Domestic		1	0	1	0	0
Cooperative Corporation Foreign		1	0	0	0	0
Limited Liability Company Domestic		552	681	754	736	812
Limited Liability Company Foreign		137	155	137	172	178
Limited Liability Partnership Domestic		2	5	2	0	1
Limited Liability Partnership Foreign		4	1	1	0	0
Limited Partnership Domestic		58	172	793	86	240
Limited Partnership Foreign		6	16	175	14	12
Nonprofit Corporation Domestic		37	38	45	61	45
Nonprofit Corporation Foreign		14	15	12	12	11
Professional Corporation Domestic		10	14	18	16	21
Religious Corporation Domestic		2	0	3	1	0
	Totals	1,241	1,526	2,390	1,495	1,707

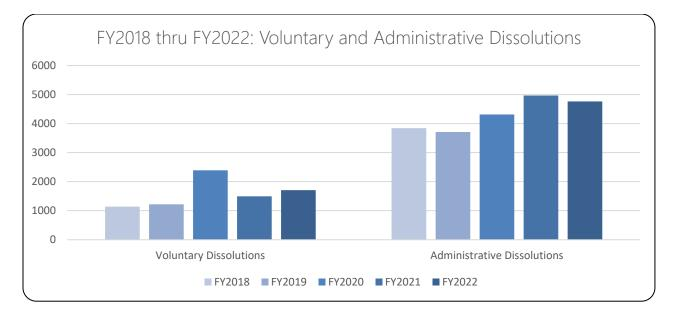
FY2018 thru FY2022 ADMINISTRATIVE DISSOLUTIONS:

Entity Type		ADMIN	IISTRATIVE DISS	SOLUTIONS: In	voluntary or Re	voked
Entity Type		FY2018	FY2019	FY2020	FY2021	FY2022
Business Corporation Domestic		925	712	786	741	607
Business Corporation Foreign		232	254	262	241	225
COOP Electric and Telephone		0	0	0	0	0
Cooperative Corporation Domestic		4	3	1	4	2
Cooperative Corporation Foreign		1	0	1	1	0
Limited Liability Company Domestic		2,686	2,364	2,695	3,334	3,296
Limited Liability Company Foreign		215	195	218	240	244
Limited Liability Partnership Domestic		3	2	4	6	1
Limited Liability Partnership Foreign		1	3	1	1	4
Limited Partnership Domestic		0	0	0	0	0
Limited Partnership Foreign		0	0	0	0	0
Nonprofit Corporation Domestic		351	314	300	341	329
Nonprofit Corporation Foreign		35	20	23	31	30
Professional Corporation Domestic		23	27	16	22	17
Religious Corporation Domestic		7	6	5	3	6
	Totals	4,483	3,900	4,312	4,965	4,761

FY2018 thru FY2022: Voluntary and Administrative Dissolutions*

Dissolution Type	FY2018		FY2019		FY2020		FY2021		FY2022	
	Qty.	%								
Voluntary Dissolutions	1,139	23%	1,218	25%	2,390	36%	1,495	23%	1,707	26%
Administrative Dissolutions	3,841	77%	3,709	75%	4,312	64%	4,965	77%	4,761	74%
Totals	4,980		4,927		6,702		6,460		6,468	

*See next page for voluntary and administrative dissolutions chart.



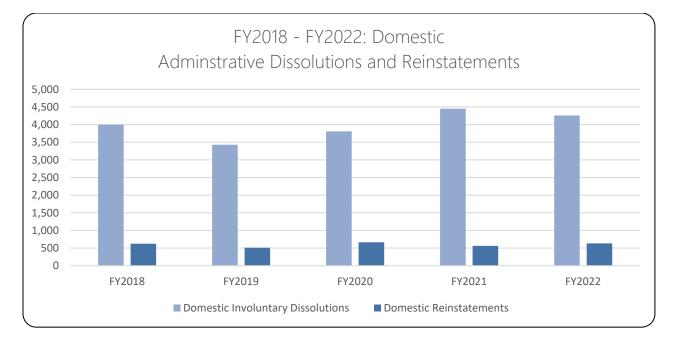
FY2018 thru FY2022 DOMESTIC ENTITY: Administrative Dissolutions and Domestic Reinstatements

Only Domestic (Alaskan) entities Involuntarily Dissolved may reinstate within two years of Involuntary Dissolution. Foreign entities which have been Administratively Dissolved (revoked) may re-register.

Domostic Entity Type	ADMINISTRATIVE DISSOLUTIONS (Involuntary)								
Domestic Entity Type	FY2018	FY2019	FY2020	FY2021	FY2022				
Business Corporation Domestic	925	712	786	741	607				
COOP Electric and Telephone	0	0	0	0	0				
Cooperative Corporation Domestic	4	3	1	4	2				
Limited Liability Company Domestic	2,686	2,364	2,695	3,334	3,296				
Limited Liability Partnership Domestic	3	2	4	6	1				
Limited Partnership Domestic	0	0	0	0	0				
Nonprofit Corporation Domestic	351	314	300	341	329				
Professional Corporation Domestic	23	27	16	22	17				
Religious Corporation Domestic	7	6	5	3	6				
Totals	3,999	3,428	3,807	4,451	4,258				

Domostic Estity Type		REINSTATEMENTS								
Domestic Entity Type		FY2018	FY2019	FY2020	FY2021	FY2022				
Business Corporation Domestic		145	100	171	150	99				
Cooperative Corporation Domestic		3	0	1	1	0				
Limited Liability Company Domestic		368	322	402	368	439				
Nonprofit Corporation Domestic		102	81	86	42	92				
Professional Corporation Domestic		4	6	4	1	2				
Religious Corporation Domestic		1	0	0	0	0				
Tot	tals	623	509	664	562	632				

Domestic Entity Events	FY2018	FY2019	FY2020	FY2021	FY2022
Domestic Involuntary Dissolutions	3,999	3,428	3,807	4,451	4,258
Domestic Reinstatements	623	509	664	562	632



FY2018 thru FY2022 FILINGS PROCESSED IN-HOUSE:

Turne of Filing		IN-HOUSE								
Type of Filing	FY2018	FY2019	FY2020	FY2021	FY2022					
Agent Change	4,350	6,228	7,943	6,482	4,661					
Agent Resignation	191	269	226	316	301					
Amendment	1,368	3,445	2,552	1,093	936					
Biennial Report	2,886	3,778	3,143	2,816	2,213					
Certificate of Compliance	135	57	72	65	78					
Change of Officials	2,820	4,494	3,232	2,990	3,167					
Conversion	76	116	58	55	70					
Conversion (LP)	2	4	1	2	2					
Correction	142	426	289	176	151					
Creation Filing	1,324	1,740	1,970	923	1,002					
Domestication	39	59	34	53	54					
Election or Resolution to Dissolve	208	352	260	221	233					
Entity Address Change	781	1,749	1,948	1,456	1,519					
Initial Report	155	198	140	114	129					
Interest Exchange	2	1	4	0	0					
Merger	178	182	226	185	171					
Restated (NO AMENDMENT)	1	12	7	3	2					
Restated and Amended Articles	42	85	51	48	29					
Withdraw/Dissolve/Cancel	1,241	2,093	2,390	1,495	1,707					
Tota	als 15,941	25,288	24,546	18,493	16,425					

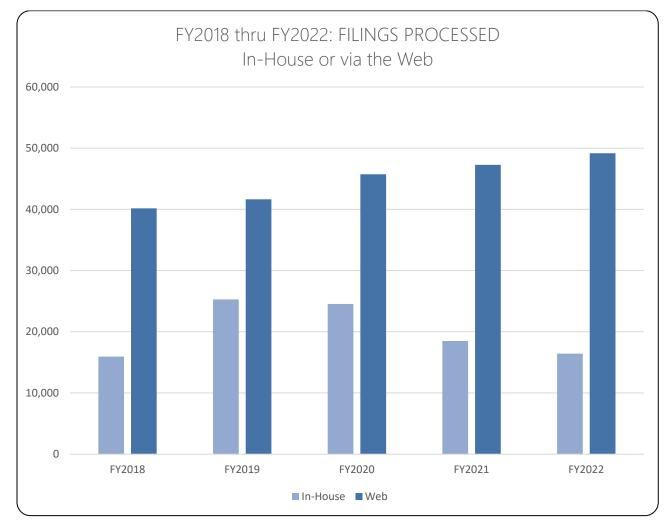
FY2018 thru FY2022 FILINGS PROCESSED VIA WEB:

There are currently only four corporation filing types available to be filed on the web.

Type of Filing	Processed on the Web						
Type of Filing	FY2018	FY2019	FY2020	FY2021	FY2022		
Creation Filings	7,310	7,258	8,291	8,406	8,907		
Initial Report	5,658	5,451	6,259	5,739	6,418		
Biennial Report	23,947	25,829	27,849	29,794	30,802		
Certificate of Compliance	3,247	3,107	3,335	3,329	3,047		
Totals	40,162	41,645	45,734	47,268	49,174		

FY2018 thru FY2022 FILINGS PROCESSED IN-HOUSE AND VIA WEB:

	FY2	018	8 FY2019		FY2020		FY2021		FY2022	
Processed	Qty.	%	Qty.	%	Qty.	%	Qty.	%	Qty.	%
In-House	15,941	41%	25,288	38%	24,546	35%	18,493	28%	16,425	25%
Web	40,162	59%	41,645	62%	45,734	65%	47,268	72%	49,174	75%
Totals	67,613		66,933		70,280		65,761		65,599	

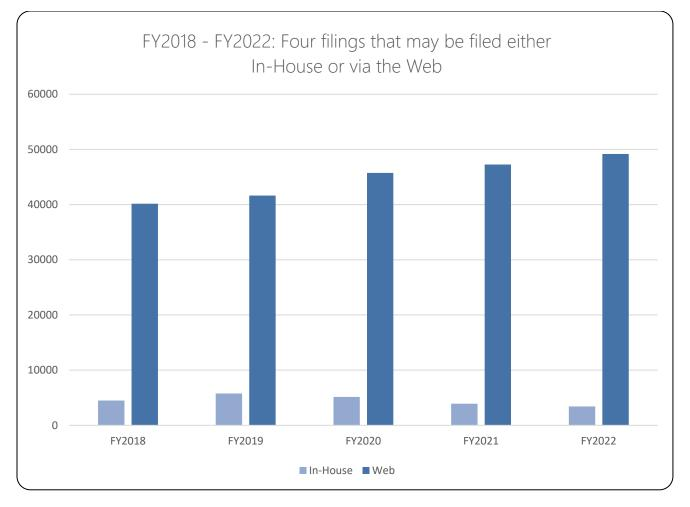


FY2018 thru FY2022 FOUR FILINGS: In-House or Web.

There are currently only four corporation filing types in which the customer may choose to file either In-House or via the Web.

	FY2	018	FY2	FY2019 FY2020		FY2021		FY2022		
Type of Filing	In- House	Web								
Biennial Reports	2886	23,947	3,778	25,829	3143	27,849	2,816	29,794	2,213	30,802
Certificate of Compliance	135	3,247	57	3107	72	3335	65	3,329	78	3,047
Creation Filings	1324	7,310	1,740	7258	1790	8291	923	8,406	1,002	8,907
Initial Reports	155	5,658	198	5451	140	6259	114	5,739	129	6,418
Subtotals	4500 (10%)	40,162 (90%)	5773 (12%)	41,645 (88%)	5145 (10%)	45,734 (90%)	3,918 (8%)	47,268 (92%)	3,422 (7%)	49,174 (93%)
Totals	44,	662	47,	418	50,	879	51,	186	52,	596

*See next page for the four filings chart.



FY2022 BUSINESS NAME TYPES: Reservations and Registrations.

Business name reservations and registrations grant the owner exclusive rights to the name for a specific period per statutes. These rights are exercised through the court system.

FY2022 New: Business Name Types	In-House	Web
Business Name Registration (good for 5 years and requires an Alaska Business License)	105	563
Business Name Reservation (good for 120 days)	12	277
Subtotals	109 (11%)	878 (89%)
Tota	987 (100%)

Active at the end of FY2022: Business Name Types	Active
Business Name Registration	2743
Foreign Corporate Name Registration	25
Business Name Reservation	70
Total	2838