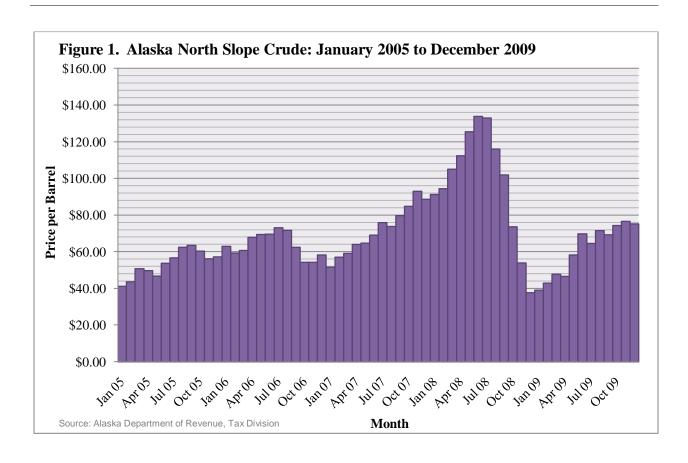


DIVISION OF COMMUNITY AND REGIONAL AFFAIRS REPORT TO THE DIRECTOR

CURRENT COMMUNITY CONDITIONS: FUEL PRICES ACROSS ALASKA

JANUARY 2010 UPDATE

Introduction



In December 2008, the price of Alaska North Slope (ANS) crude dropped to \$37.70, its lowest price since June 2004. Since then, oil prices have mostly risen; the price of ANS crude in December 2009 was \$69.80. Although higher than the price in December 2008, this was still markedly lower than the price in June 2008, when ANS crude oil reached a record average monthly price of \$133.78 per barrel (Figure 1). The current prices for a barrel of crude are similar to the prices in 2007 before oil prices spiked.

The national average price of gasoline peaked at \$4.05 per gallon in mid-July 2008 and dropped to \$1.59 per gallon by the end of December 2008. In early June 2009, the price rose to \$2.50 per gallon and has remained mostly level since that time, varying from a low of \$2.40 in October 2009 to a high of \$2.72 in January 2010.

National average heating fuel prices are only tracked from October to March. Those prices peaked at an all-time high of \$3.85 per gallon in March 2008. However, by December 2008, the prices had fallen to \$2.33, similar to the average heating fuel prices in 2006 and 2007 before prices spiked. Prices remained at that level from January to March of 2009. However, from October 2009 to January 2010, heating oil prices have risen and are currently \$2.99 per gallon.

During January 2010, the Division of Community and Regional Affairs (DCRA) repeated a statewide survey of retail heating fuel and gasoline prices in a cross-section of 100 select Alaska communities, first initiated during 2005 (Community Conditions: Fuel Prices Across Alaska). This report, Current Community Conditions: Fuel Prices Across Alaska, January 2010 Update, summarizes fuel survey findings, discusses changes in fuel prices during the recent past, lists fuel prices in each community on the date of contact, and provides a current and historical perspective on fluctuating fuel prices.

METHODOLOGY

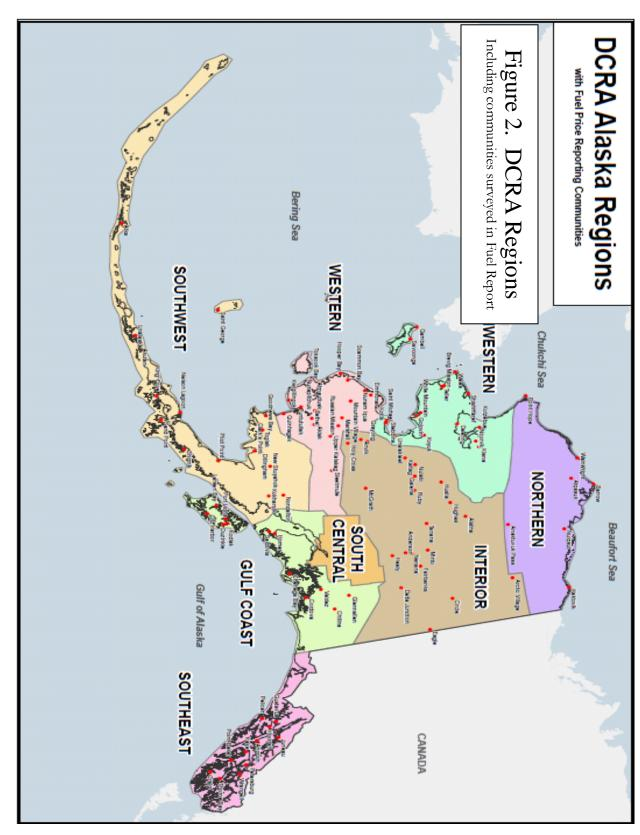
The DCRA Research and Analysis Section and Local Government Assistance Section developed a survey and selected a community sample during 2005. Communities were strategically selected to represent differing socioeconomic conditions and all Alaska regions, including the Interior, Gulf Coast, Northern, Northwest, Southeast, Southwest, and Western regions. Selected communities had also generally been recipients of an Alaska Energy Authority bulk fuel project.

To accurately and consistently track longitudinal changes in fuel prices, the 2005 survey and community sample were used to collect 2006, 2007, 2008, 2009, and 2010 fuel information – the communities and core questionnaire items have remained the same since 2005.

DCRA Research and Analysis staff conducted the survey between January 11 and January 15, 2010. In total, local fuel retailers serving 100 communities were contacted (via telephone) and asked to provide current per gallon prices on heating fuel (#1) and gasoline (Figure 2). All fuel price quotes reflect prices at the vendors' pump stations. Survey results are one-time measurements and representative of retail fuel prices on the particular day of contact. Heating

_

Source: United States Department of Energy, Energy Information Administration. Note: Heating fuel prices are only recorded from October to March. Gasoline prices are recorded year-round.



fuel and gasoline prices may have changed between the time of contact and the publication of this report.

CURRENT FUEL PRICES ACROSS ALASKA

Table 1. January 2010: Heating Fuel #1 Prices per Gallons across Alaska

·	Gulf Coast	Interior	Northern	Northwest	Southeast	Southwest	Western
High	\$6.00	\$10.00	\$2.60	\$8.06	\$4.60	\$6.50	\$6.56
Low	\$2.88	\$3.02	\$1.40	\$3.60	\$3.11	\$2.90	\$4.03
Average	\$3.90	\$4.94	\$1.80	\$5.32	\$3.60	\$4.57	\$5.06

Average heating fuel prices per gallon vary by region (Table 1). Alaskan communities in the Northwest Region reported the highest average heating fuel retail price at \$5.32 per gallon, while Northern communities reported the lowest average retail price at \$1.80 per gallon. Of noteworthy importance, the North Slope Borough (Northern Region) has village corporations that distribute fuel to residents throughout the Northern Region and charge only a delivery fee on a per gallon basis. The North Slope Borough does not subsidize heating fuel for commercial use. Consequently, the retail price of heating fuel for commercial entities is significantly higher than for residences (Table 2). Excluding the Northern region, Southeast communities experienced the lowest heating fuel prices that averaged \$3.60 per gallon.

Table 2. January 2010: Northern Region Heating Fuel (#1) and Gasoline Retail Prices

Community	Community Retailer	Heating Fue Residential	l Retail Price Commercial	Gasoline Retail Price
Anaktuvuk Pass	Nunamiut Corporation	\$1.55	\$8.75	\$7.95
Atqasuk	Atqasuk Corporation	\$1.40	\$4.10	\$4.10
Barrow	BUEC, Inc	Natural Gas	Natural Gas	\$4.25
Kaktovik	Kaktovik Inupiat Corporation	\$2.60	\$6.95	\$4.00
Nuiqsut	Kuukpik Corporation	\$2.00	\$6.05	\$4.95
Point Hope	Tigara Corporation	\$1.67	\$6.48	\$5.95
Wainwright	Olgoonik Corporation	\$1.50	\$5.29	\$4.96

To accurately summarize statewide heating fuel prices, it is appropriate to exclude Northern Region communities because of the North Slope Borough subsidy for residential use heating fuel. On average, excluding the 7 Northern communities, heating fuel retailed for \$4.68 per gallon across the remaining 93 surveyed Alaska communities. The Arctic Village Traditional Council in Arctic Village (Interior Region) reported the highest heating fuel retail price at \$10.00 per gallon (see Appendix 1). In contrast, Homer Run Oil in Homer (in the Gulf Coast Region) reported the lowest heating fuel retail price at \$2.88 per gallon.

Table 3. January 2010: Gasoline Prices per Gallon across Alaska

				1					
	Gulf Coast	Interior	Northern	Northwest	Southeast	Southwest	Western		
High	\$6.00	\$10.00	\$7.95	\$7.80	\$4.79	\$6.85	\$6.66		
Low	\$3.24	\$2.32	\$4.00	\$4.40	\$2.96	\$3.31	\$4.74		
Average	\$4.18	\$5.12	\$5.17	\$5.55	\$3.74	\$5.05	\$5.55		

As Table 3 illustrates, average gasoline prices per gallon also varied across Alaska by region. Communities in the Northwest and Western Regions reported the highest average gasoline retail price at \$5.55 per gallon, while Southeast Region communities reported the lowest average retail price at \$3.74 per gallon. Statewide retail prices indicated significant variation in gasoline retail price. Specifically, the Arctic Village Traditional Council in Arctic Village (Interior Region) reported the highest gasoline prices at \$10.00 per gallon. In contrast, Alaska Petroleum in Fairbanks (also in the Interior Region) reported the lowest gasoline retail price at \$2.32 per gallon. On average, gasoline retailed for \$5.01 per gallon across 99 Alaska communities.

Table 4. January 2010: On the Road System and Off the Road System: Prices in the Gulf Coast and Interior Regions

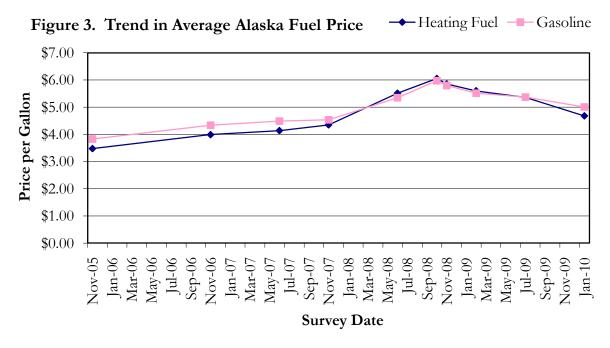
	ne can couct a		8		
Gulf Coast	On Road System	Off Road System	Interior	On Road System	Off Road System
Heating Fuel:			Heating Fuel:		
High	\$3.99	\$6.00	High	\$5.00	\$10.00
Low	\$2.88	\$3.23	Low	\$3.02	\$3.90
Average	\$3.30	\$4.21	Average	\$3.67	\$5.71
Gasoline:			Gasoline:		
High	\$3.80	\$6.00	High	\$5.00	\$10.00
Low	\$3.51	\$3.24	Low	\$2.32	\$4.60
Average	\$3.63	\$4.49	Average	\$3.81	\$5.93

Many rural Alaskan communities are located off the road system and so tend to be more isolated. This isolation contributes to higher fuel costs. Many of the communities in the Southeast and Southwest regions are more easily accessible and are thus serviced by barge for much of the year. In the Northern, Northwest, and Western regions, the main reason prices for gasoline and fuel are higher is that these communities are not located on the road system, and fuel must be flown or barged in, which can only be done once or twice a year. In the Gulf Coast and Interior regions, some communities are on the road system, and some are not. This causes prices to

differ between the two groups (Table 4). This contrast is stronger in the Interior, where the average prices for heating oil and gasoline for communities off the road system were \$2 more than the average prices for communities on the road system. In the Gulf Region, where many of the communities can be served year-round by barges, the average price for communities off the road system was slightly less than \$1 above the average price for communities on the road system.

CHANGE IN FUEL PRICES ACROSS ALASKA

Alaskan fuel prices have continued to decline (Figure 3). Excluding Northern communities, the statewide average per gallon heating fuel price fell from \$5.36 in July 2009 to \$4.68 in January 2010. This \$0.68 per gallon price change represented a 13% decrease in the statewide average heating fuel price per gallon. Prices in the Northwest (-24%), Western (-23%), Southwest (-10%), and Interior (-4%) Regions decreased from July 2009 to January 2010 (Figure 4). The Northern (10%), Gulf Coast (3%), and Southeast (3%) Regions experienced increases in average heating fuel prices.



The statewide average gasoline price also decreased from July 2009 to January 2010, dropping from \$5.37 to \$5.01 per gallon (Figure 3). This \$0.36 per gallon average price decrease represents a 7% decrease in the statewide average price per gallon of gasoline. Prices in the Northwest (-20%), Western (-11%), Northern (-4%), Interior (-2%), and Southwest (-1%) regions all decreased from July to January. Gasoline prices per gallon in the Gulf Coast (3%) and Southeast (2%) regions both increased.

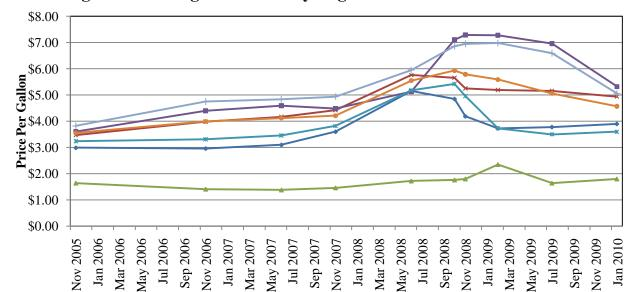
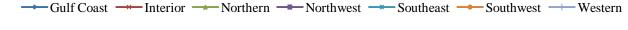


Figure 4. Heating Fuel Prices by Region



Survey Date

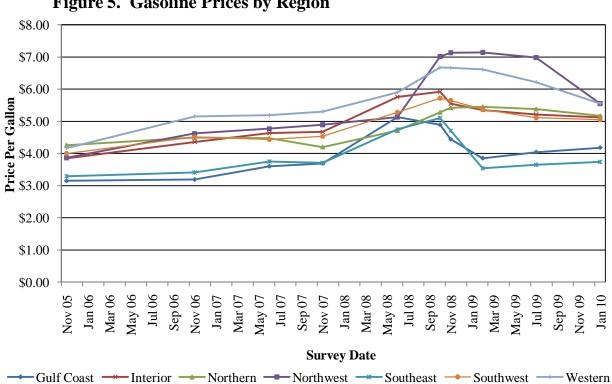


Figure 5. Gasoline Prices by Region

SUMMARY

During January 2010, current retail heating fuel (#1) and gasoline prices were collected from 100 select communities across Alaska. Heating fuel retail prices per gallon ranged from \$2.88 (Homer) to \$10.00 (Arctic Village), and the statewide average price was \$5.36 per gallon. Gasoline retail prices per gallon ranged from \$2.32 (Fairbanks) to \$10.00 (Arctic Village), and the statewide average prices was \$5.01. In general, average heating fuel and gasoline prices have continued to decline from a peak in the summer of 2008, decreasing 13% and 7%, respectively. Although this is a decrease from the costs of 2008, these costs are still significantly higher than when this survey began in 2005. Since November 2005, the statewide average cost of heating fuel has increased 34% from \$3.48, and the statewide average cost of gasoline has increased 31% from \$3.83.

These increased fuel and energy costs, combined with local governments struggling to provide basic local services and high unemployment rates and limited local economies, continue to present rural Alaskan communities and households with challenging circumstances and no current long-term solution.

Appendix: Community Heating Fuel and Gasoline January 2010

January 2010										
Community	Region	Community Retailer: (entity selling fuel)	Heating Fuel #1 01/2010 Retail: (selling price per gallon - \$\$)	Percent (%) +/- Statewide Heating Fuel Average (\$4.68*):	Percent +/- 07/2009 Retail: (selling price per gallon)	Gasoline 01/2010 Retail Price: (selling price per gallon - \$\$)	Percent (%) +/- Statewide Gasoline Average (\$5.01):	Percent +/- 7/2009 Retail: (selling price per gallon)		
Chenega Bay	Gulf Coast	Chenega Bay Utility	\$6.00	28%	0%	\$6.00	20%	-18%		
Chitina ®	Gulf Coast	Chitina Services	\$3.99	-15%	29%	\$3.80	-24%	10%		
Cordova	Gulf Coast	Hovers Mover	\$3.49	-25%	-3%	\$3.88	-23%	2%		
Glennallen ®	Gulf Coast	Crowley	\$3.21	-31%	4%	\$3.67	-27%	7%		
Homer ®	Gulf Coast	Homer Run Oil	\$2.88	-38%	9%	\$3.51	-30%	5%		
Kodiak	Gulf Coast	Petro Marine	\$3.23	-31%	0%	\$3.24	-35%	-2%		
Larsen Bay	Gulf Coast	City of Larsen Bay	\$4.80	3%	-23%	\$5.14	3%	-13%		
Old Harbor	Gulf Coast	City of Old Harbor	\$4.83	3%	30%	\$4.75	-5%	49%		
Ouzinkie	Gulf Coast	Ouzinkie Native Corporation	\$3.49	-25%	-2%	-	-	-		
Port Lions	Gulf Coast	Kizhuyak Oil Sales	\$4.05	-13%	4%	\$4.30	-14%	15%		
Seldovia	Gulf Coast	Seldovia Fuel and Lube	\$3.78	-19%	6%	\$4.10	-18%	15%		
Valdez ®	Gulf Coast	North Pacific	\$3.10	-34%	8%	\$3.55	-29%	5%		
Alatna [†]	Interior	Alatna Traditional Council	\$6.50	39%	18%	\$7.00	40%	0%		

Community	Region	Community Retailer: (entity selling fuel)	Heating Fuel #1 01/2010 Retail: (selling price per gallon - \$\$)	Percent (%) +/- Statewide Heating Fuel Average (\$4.68*):	Percent +/- 07/2009 Retail: (selling price per gallon)	Gasoline 01/2010 Retail Price: (selling price per gallon \$\$\$)	Percent (%) +/- Statewide Gasoline Average (\$5.01):	Percent +/- 7/2009 Retail: (selling price per gallon)
Anderson ®	Interior	Nenana Heating	\$3.41	-27%	20%	\$3.48	-31%	1%
Anvik	Interior	Deloyges, Inc.	\$4.50	-4%	-14%	\$5.00	0%	-9%
Arctic Village	Interior	Arctic Village Traditional	\$10.00	114%	0%	\$10.00	100%	0%
Circle ®	Interior	Steese	\$3.69	-21%	39%	\$4.15	-17%	5%
Delta Junction ®	Interior	Delta Fuel	\$3.02	-35%	23%	\$3.62	-28%	15%
Eagle ®	Interior	Telegraph Hill Services	\$5.00	7%	11%	\$5.00	0%	11%
Fairbanks ®	Interior	Alaska Petroleum	\$3.07	-34%	13%	\$2.32	-54%	-21%
Galena	Interior	Crowley Marine Services	\$4.96	6%	1%	\$5.36	7%	2%
Grayling	Interior	HYL Grayling Fuel Company	\$4.75	1%	-32%	\$5.50	10%	11%
Healy ®	Interior	Fisher Fuel	\$4.00	-15%	33%	\$3.67	-27%	19%
Holy Cross	Interior	Holy Cross Oil Company	\$6.31	35%	-18%	\$5.99	20%	-18%
Hughes	Interior	Hughes City Council	\$8.55	83%	0%	\$7.50	50%	7%
Huslia	Interior	Huslia Gas & Oil	\$4.25	-9%	-39%	\$5.00	0%	-16%
Kaltag	Interior	Kaltag Cooperative	\$4.50	-4%	-18%	\$4.75	-5%	0%

Community	Region	Community Retailer: (entity selling fuel)	Heating Fuel #1 01/2010 Retail: (selling price per gallon- \$\$)	Percent (%) +/- Statewide Heating Fuel Average (\$4.68*):	Percent +/- 07/2009 Retail: (selling price per gallon)	Gasoline 01/2010 Retail Price: (selling price per gallon \$\$\$)	Percent (%) +/- Statewide Gasoline Average (\$5.01):	Percent +/- 7/2009 Retail: (selling price per gallon)
McGrath	Interior	Crowley	\$6.30	35%	0%	\$5.97	19%	2%
Minto ®	Interior	North Fork Store	\$3.90	-17%	37%	\$4.65	-7%	16%
Nenana ®	Interior	Nenana Heating	\$3.29	-30%	11%	\$3.62	-28%	1%
Nulato	Interior	City of Nulato	\$4.25	-9%	-21%	\$4.75	-5%	-17%
Ruby	Interior	Dineega Fuel Company	\$3.90	-17%	-37%	\$4.60	-8%	-19%
Tanana	Interior	Tanacon Fuel	\$5.49	17%	8%	\$5.69	14%	2%
Anaktuvuk Pass	Northern	Nunamiut Corporation	\$1.55	-67%	0%	\$7.95	59%	6%
Atqasuk	Northern	Atqasuk Corporation	\$1.40	-70%	0%	\$4.10	-18%	0%
Barrow	Northern	Eskimo Inc.	Natural Gas	-	-	\$4.25	-15%	-10%
Kaktovik	Northern	Kaktovik Inupiat Corporation	\$2.60	-44%	30%	\$4.00	-20%	-18%
Nuiqsut	Northern	Kuukpik Corporation	\$2.00	-57%	14%	\$4.95	-1%	34%
Point Hope	Northern	Tigara Corporation	\$1.67	-64%	2%	\$5.95	19%	0%
Wainwright	Northern	Olgoonik Corporation	\$1.50	-68%	0%	\$4.96	-1%	-27%
Brevig Mission	Northwest	Brevig Mission Native Store	\$4.64	-1%	-36%	\$5.15	3%	-26%

Community	Region	Community Retailer: (entity selling fuel)	Heating Fuel #1 01/2010 Retail: (selling price per gallon \$\$\$)	Percent (%) +/- Statewide Heating Fuel Average (\$4.68*):	Percent +/- 07/2009 Retail: (selling price per gallon)	Gasoline 01/2010 Retail Price: (selling price per gallon \$\$\$)	Percent (%) +/- Statewide Gasoline Average (\$5.01):	Percent +/- 7/2009 Retail: (selling price per gallon)
Deering	Northwest	Deering IRA	\$4.48	-4%	-47%	\$4.84	-3%	-41%
Gambell	Northwest	ANICA (Gambell Native Store)	\$5.10	9%	-35%	\$5.55	11%	-24%
Golovin	Northwest	Golovin Public Utilities	\$4.90	5%	-8%	\$4.90	-2%	-8%
Kiana	Northwest	City of Kiana	\$6.18	32%	-7%	\$6.70	34%	-7%
Kotzebue	Northwest	Crowley	\$4.92	5%	-23%	\$5.18	3%	-28%
Koyuk	Northwest	Koyuk Native Corporation	\$4.13	-12%	-25%	\$4.49	-10%	-20%
Noorvik	Northwest	Morris Trading Post	\$5.28	13%	-31%	\$5.65	13%	-23%
Saint Michael	Northwest	Saint Michael Fuel Company	\$8.06	72%	0%	\$7.80	56%	0%
Savoonga	Northwest	ANICA (Savoonga Native Store)	\$4.79	2%	-37%	\$5.45	9%	-23%
Shishmaref	Northwest	Shishmaref Native Store	\$5.25	12%	-32%	\$5.61	12%	-24%
Stebbins	Northwest	Tapraq Fuel Company	\$6.70	43%	-16%	\$5.87	17%	-29%
Teller	Northwest	Teller Native Fuel Business	\$4.12	-12%	-36%	\$4.43	-12%	-37%
Unalakleet	Northwest	Unalakleet Native Corporation	\$5.07	8%	-26%	\$5.07	1%	-27%
Wales	Northwest	Wales Native Store	\$7.98	71%	0%	\$7.75	55%	0%

Community	Region	Community Retailer: (entity selling fuel)	Heating Fuel #1 01/2010 Retail: (selling price per gallon - \$\$)	Percent (%) +/- Statewide Heating Fuel Average (\$4.68*):	Percent +/- 07/2009 Retail: (selling price per gallon)	Gasoline 01/2010 Retail Price: (selling price per gallon \$\$\$)	Percent (%) +/- Statewide Gasoline Average (\$5.01):	Percent +/- 7/2009 Retail: (selling price per gallon)
White Mountain	Northwest	White Mountain Native Store	\$3.60	-23%	0%	\$4.40	-12%	0%
Angoon	Southeast	Angoon Oil and Gas	\$4.22	-10%	23%	\$4.42	-12%	39%
Craig	Southeast	Petro Marine	\$3.16	-32%	19%	\$3.26	-35%	12%
Gustavus	Southeast	Gustavus Dray	\$3.54	-24%	29%	\$3.75	-25%	29%
Hoonah	Southeast	Hoonah Trading	\$3.54	-24%	6%	\$3.39	-32%	-7%
Juneau	Southeast	Delta West. (HF) Fred Meyer (Gas)	\$3.18	-32%	6%	\$2.96	-41%	8%
Kake	Southeast	Kake Tribal Fuel	\$4.35	-7%	28%	\$4.61	-8%	27%
Pelican	Southeast	Pelican Fuel Dock	\$4.60	-2%	31%	\$4.79	-4%	23%
Petersburg	Southeast	Petro Marine	\$3.11	-34%	19%	\$3.03	-39%	12%
Point Baker	Southeast	Point Baker Trading Post	\$3.60	-23%	-55%	\$3.85	-23%	-52%
Thorne Bay**	Southeast	Petro (HF) Bayview (Gas)	\$3.16	-32%	19%	\$3.54	-29%	12%
Wrangell	Southeast	Wrangell Oil	\$3.16	-32%	-2%	\$3.52	-30%	2%
Akutan	Southwest	City of Akutan	\$2.90	-38%	-21%	\$3.50	-30%	8%
Atka	Southwest	Atka Native Store	\$5.45	16%	-32%	\$5.99	20%	0%

Community	Region	Community Retailer: (entity selling fuel)	Heating Fuel #1 01/2010 Retail: (selling price per gallon - \$\$)	Percent (%) +/- Statewide Heating Fuel Average (\$4.68*):	Percent +/- 07/2009 Retail: (selling price per gallon)	Gasoline 01/2010 Retail Price: (selling price per gallon \$\$\$)	Percent (%) +/- Statewide Gasoline Average (\$5.01):	Percent +/- 7/2009 Retail: (selling price per gallon)
Chignik	Southwest	City of Chignik	\$3.04	-35%	4%	\$3.92	-22%	12%
Clarks Point	Southwest	City of Clarks Point	\$6.00	28%	0%	\$6.00	20%	0%
Dillingham	Southwest	Delta Western	\$4.41	-6%	-7%	\$4.64	-7%	-17%
King Cove	Southwest	Peter Pan Seafood	\$3.18	-32%	5%	\$4.09	-18%	19%
Kokhanok	Southwest	Kokhanok Tribal Council	\$6.50	39%	-20%	\$6.75	35%	-20%
Nelson Lagoon	Southwest	Nelson Lagoon Enterprises	\$4.22	-10%	0%	\$4.58	-9%	0%
New Stuyahok	Southwest	New Stuyahok Village Corp.	\$5.60	20%	-6%	\$6.57	31%	18%
Nondalton	Southwest	City of Nondalton	\$5.80	24%	5%	\$6.85	37%	6%
Saint George	Southwest	Delta Fuel Company	\$4.99	7%	-23%	\$6.04	21%	1%
Sand Point	Southwest	TDX Svcs	\$3.95	-16%	4%	\$3.55	-29%	3%
Togiak	Southwest	Togiak Village Corporation	\$4.43	-5%	12%	\$4.95	-1%	11%
Unalaska	Southwest	Delta Western	\$3.57	-24%	9%	\$3.31	-34%	7%
Akiak	Western	Kokarmiut Corporation	\$4.65	-1%	-28%	\$5.30	6%	-24%
Atmautluak	Western	Atmautluak Limited	\$5.36	14%	3%	\$5.45	9%	3%

Community	Region	Community Retailer: (entity selling fuel)	Heating Fuel #1 01/2010 Retail: (selling price per gallon - \$\$)	Percent (%) +/- Statewide Heating Fuel Average (\$4.68*):	Percent +/- 07/2009 Retail: (selling price per gallon)	Gasoline 01/2010 Retail Price: (selling price per gallon \$\$\$)	Percent (%) +/- Statewide Gasoline Average (\$5.01):	Percent +/- 7/2009 Retail: (selling price per gallon)
Bethel	Western	Crowley	\$4.37	-7%	-4%	\$5.03	0%	-4%
Emmonak	Western	Emmonak Corp. Tank Farm	\$5.15	10%	-41%	\$6.07	21%	0%
Goodnews Bay	Western	Mumtram Pikkai Village Corp.	\$4.11	-12%	-35%	\$4.74	-5%	-31%
Hooper Bay	Western	Crowley Marine	\$6.56	40%	-11%	\$6.66	33%	-11%
Kotlik	Western	Kotlik Yupik Enterprises	\$4.97	6%	-38%	\$5.22	4%	0%
Kwigillingok	Western	KWIK Marina Inc.	\$4.74	1%	-29%	\$5.25	5%	-9%
Marshall	Western	Maserculiq Inc.	\$4.43	-5%	-38%	\$5.46	9%	-12%
Mountain Village	Western	Azachorak Fuel	\$5.07	8%	-27%	\$5.79	16%	-10%
Nunapitchuk	Western	Nunapitchuk LTD.	\$5.40	15%	-12%	\$5.51	10%	-11%
Pilot Station	Western	Pilot Station Native Corporation	\$5.15	10%	-31%	\$5.95	19%	-13%
Quinhagak	Western	Qanirtuuq Corporation	\$4.75	1%	-32%	\$5.55	11%	-11%
Russian Mission	Western	Russian Mission Corporation	\$4.95	6%	-20%	\$5.99	20%	0%
Scammon Bay	Western	Askinuk Corporation	\$5.47	17%	-22%	\$5.47	9%	-21%
Sleetmute	Western	Henry Hill Store	\$5.65	21%	5%	\$6.10	22%	0%

Community	Region	Community Retailer: (entity selling fuel)	Heating Fuel #1 01/2010 Retail: (selling price per gallon - \$\$)	Percent (%) +/- Statewide Heating Fuel Average (\$4.68*):	Percent +/- 07/2009 Retail: (selling price per gallon)	Gasoline 01/2010 Retail Price: (selling price per gallon \$\$\$)	Percent (%) +/- Statewide Gasoline Average (\$5.01):	Percent +/- 7/2009 Retail: (selling price per gallon)
Toksook Bay	Western	Nunakauiak Yupik Corporation	\$6.08	30%	-23%	\$5.70	14%	-26%
Tuntutuliak	Western	Qinarmiut Corporation	\$4.03	-14%	0%	\$5.04	1%	5%
Upper Kalskag	Western	City of Upper Kalskag	\$5.25	12%	-19%	\$5.25	5%	-19%

- * Heating fuel average does not include Northern communities, whose residential fuel is subsidized by the North Slope Borough.
- ** Petro Alaska closed its Thorne Bay location in 2008. Heating fuel deliveries for Thorne Bay residents are now being provided by Petro Alaska in Craig.
- In the fall, the water level was too low for the City of Alatna to barge fuel in; in the winter, it has not been cold enough for the ice to freeze over and create an ice road, so Alatna has not had a fall fuel delivery and inhabitants of Alatna must purchase fuel from nearby Allakaket.
- ® Community is on the road system; only applies to communities in the Gulf Coast and Interior Regions.



Department of Commerce, Community, and Economic Development

Sean Parnell, Governor • Emil Notti, Commissioner • Tara Jollie, Director

The Community Fuel Survey was conducted by the Alaska Department of Commerce, Community, and Economic Development, Division of Community and Regional Affairs (DCRA). If you have any questions or comments regarding the survey or this report, please contact:

Brigitta Windisch-Cole, Research Analyst (907) 269-4521, brigitta.windisch-cole@alaska.gov

Previous editions of *Current Community Conditions: Fuel Prices Across Alaska* may be found on DCRA's website: http://commerce.alaska.gov/dcra/researchanalysis/RApublications.htm